



Design meets functionality

DELTA means more than just switches and sockets: DELTA offers an abundant selection of designs, materials, and functions. From motion and smoke detection to shutter/blind and room temperature control, an entire spectrum of solutions and applications guarantees enhanced comfort and security. Integrated in the DELTA design programs, these functions merge seamlessly in new, renovated, or refurbished buildings.

Contents

Design and functionality in perfection	3
DELTA line	4
DELTA miro color	5
DELTA miro glass	6
DELTA miro aluminum	7
DELTA miro wood	8
DELTA style	9
DELTA profil	10
DELTA surface	11
i-system	12
DELTA USB sockets	13
Functions at a glance	14
GAMMA instabus	15

Design and functionality in perfection

Switch to perfection

Whether you're looking for a classic, modern, or exclusive design, a flexible system or high-quality material, our DELTA switch programs are versatile enough to satisfy any taste.

With the right design, it's possible to set stylish accents in every home environment. All the product ranges are compatible with GAMMA instabus, the future-proof electrical installation system for more comfort at home. This means that you aren't restricted in the choice of your favorite design.

Custom design

Our pioneering design is founded on innovative, proven, high-quality technology. Our designers are masters at creating objects that convey the essence of a contemporary lifestyle, from form and function to structural design and the use of ecological materials.

Thoroughly eco-friendly

Environmentally sound design is a fundamental principle of our product development process. It includes the selecting materials with the lowest possible pollutant content, economically using these materials, and developing appropriate recycling strategies.

A variety of products for high demands

With its stylish array of designs and colors, our extensive product range offers you countless custom design options for skillfully enhancing the aesthetics of any room. Thanks to our manufacturing expertise, we can also guarantee the high quality and long service life of our DELTA switches and sockets – from the individual parts right down to the finished product.

The DELTA switch and socket programs combine the most diverse design interfaces with innovative, safe technology and the largest possible choice of functions. The light switches are especially simple to install. Because the operator interfaces are easily replaced, safety is always maintained – even when tastes or the environment change. All Siemens sockets are certified for SCHUKO®.

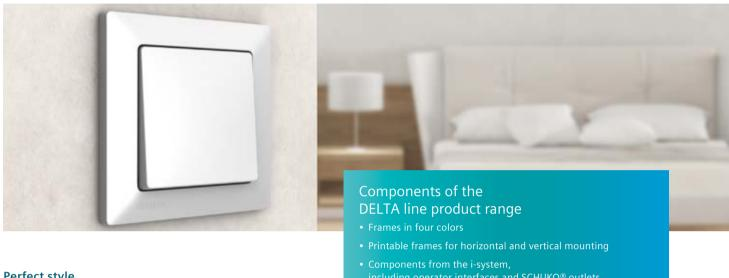


For more information, watch our design and installation video at www.siemens.com/ delta



DELTA line

A genuine classic. Timeless beauty.



Perfect style

Perfect proportions, an elegant look, and a sleek design these are the key features of the DELTA line.

This switch range sets new standards in the language of design: narrow corner radii, precise outer edges, and a harmonious surface appearance. A special feature is the slim form. The switch blends timelessly into any interior design, supported by a modern range of product colors – titanium white, electrical white, aluminum metallic, and carbon metallic. So you can always stay flexible, right down the line.

- including operator interfaces and SCHUKO® outlets
- Set of seals for rockers and outlets for the IP44 level
- Comprehensive functions from the i-system for:
 - USB charger

 - Data and voice networks

 - Can be connected to GAMMA instabus



DELTA miro color


Focus on design. Pure beauty.





DELTA miro glass

For all those who love design. Something very special.



Colors with lucid brilliance


Pure and simple design – that's the DELTA miro glass switch range. Sophisticated materials, clear-cut lines, and an incomparably slim form are the key features of these switches.

With the glass frame providing a unique showcase for the operator interface, DELTA miro glass stands out due to its elegant appearance. But that's not all: It also offers a host of functions. The DELTA miro glass range benefits from the components and broad functionality of the i-system. And you're entirely free to choose your favorite combination from the i-system's four rocker colors.

- including operator interfaces and SCHUKO® outlets
- degree of protection


 - Time circuits
 - Shutter/blind networks
 - Room temperature control

 - Motion detection
 - Can be connected to GAMMA instabus



DELTA miro aluminum

Graceful lines. Sleek design.




the graceful lines of this design range add to a stylish ambiance. Aluminum – a reusable, long-lasting material.

From its engineering to its function and design, DELTA miro aluminum features a special surface appearance and the full range of i-system functions.

- - USB charger

- Time circuits
- Shutter/blind networks
- Room temperature control

- Can be connected to GAMMA instabus



DELTA miro wood

Stylish accents. Natural appeal.



Nature meets design

Design follows function. The choice of materials available for DELTA miro now matches the functional diversity of the i-system components. Five solid-wood frames create rich opportunities in switch design. Whether the goal is to embellish your walls with a series of elegant details or to bring your light switches into line with the warm wood shades of your furniture – the sky's the limit. And it goes without saying that you can still enjoy the vast functionality of the i-system, including room temperature and shutter / blind control.

As a natural product, wood can exhibit color differences and irregularities caused during its growth.

- Components from the i-system including operator interfaces and SCHUKO® outlets
- Set of seals for rockers and outlets for the IP44 degree of protection
- Comprehensive functions from the i-system for:
 - USB charger
 - Communication
 - Data and voice networks
 - Time circuits
 - Shutter/blind networks
 - Room temperature control
 - Dimmer control
 - Motion detection
 - Can be connected to GAMMA instabus



^{*} Color achieved by staining

DELTA style

Clarity in form and function. Pure and simple design.



with exceptional functionality – minimalist, elegant, modern, and sensuous. At home or at work, it's a concept that never fails to impress. Pure and simple design.

> Room temperature control Can be connected to GAMMA instabus

 Data and voice networks Shutter/blind networks



DELTA profil

Warm hues, harmonious shapes. Perfect unison.



well into interior designs, whether it's in titanium white or silver.

These warm, bright hues are an excellent match for the curved lines of the switch. With this unique combination, DELTA profil fits perfectly into any ambiance.



DELTA surface

Absolutely waterproof.



Function and safety on the highest level


Whether they're in garages, utility rooms, laboratories, or workshops – as a waterproof and heat-resistant option in the DELTA series, products in the DELTA surface range provide perfect all-around protection for your electrical installation. The splash-proof product range for damp locations and the pressure-watertight surface-mounting product range are designed for the harshest hot or cold environments. Along with their fire-retardant and impact-resistant polycarbonate casings, they guarantee your safety.

- Large wiring space with screwless connection terminals
- Two versions in the surface-mounting range:
 IP44 (splash-proof version)
 - IP68 (pressure-watertight version)
- SCHUKO® sockets in various versions, including with overvoltage protection, status display, labeling field, and increased protection from contact
- Set of seals for rockers and outlets for the IP44 degree of protection



i-system

Stay flexible!



The i-system: Stay flexible

Maximum flexibility – the i-system makes it all possible. The i-system offers you a neutral, design-independent component pool with a broad range of functions. You benefit from functional modules that can be installed in frames from the DELTA line and DELTA miro ranges. This means that you can easily change the shape, style, and color, because you don't have to decide in advance which design range you want to use.

Simple installation

The entire design range is available for all DELTA switches. The gap between the frame and rocker is always the same – plus one insert fits all operator interfaces. This not only simplifies installation and helps prevent errors, it also ensures that existing installations can be retrofitted with new modular components any time that you happen to have a change in taste.

It also goes without saying that the DELTA product ranges are future-proof – and not just because of their environmentally sound design. All DELTA product ranges are also suitable for the GAMMA instabus Building Management System, the future-proof electrical installation system for greater comfort at home. Installing the insert is also extremely easy, safe, and fast, because it's equipped with a combination screw for Torx T10 and slotted screwdrivers – so you'll always have access to the right tool.

DELTA USB sockets

Function and convenience in one connection.





DELTA double USB charger

The DELTA double USB charger is designed for portable electronic devices that connect via USB 2.0 Type A plugs. This means that you can charge two devices simultaneously, regardless of where you are – in a hotel, having breakfast in your kitchen, or at work.

Smart and flexible charging

The new multifunctional DELTA SCHUKO® socket with double USB charger makes it possible. Available in the DELTA line, DELTA miro, and DELTA style design programs, the new socket combines function and convenience.

The socket and power supply form a harmonious unit, whether they're in a bedroom, living room, or hotel room. The multifunction DELTA SCHUKO® sockets permit the simultaneous charging of two USB devices like tablets, smartphones, and MP3 players, while your electric appliance is still plugged into the same socket.



Functions at a glance

Function meets design.



GAMMA instabus

Building management system



New buildings have to satisfy an abundance of requirements.

They have to be attractively designed, highly functional, and economical in everyday use. They need to allow for flexible use of space and be adaptable to the wishes of individual users. The lighting, sun shading, and indoor climate have to merge convenience with energy efficiency. Today all these requirements can be met, thanks to GAMMA instabus.

Design meets functionality

Every DELTA product range is suitable for GAMMA instabus building control – the future-proof electrical installation system for greater comfort at home. This means that you aren't restricted in the choice of your favorite design.

- Simple and intuitive operation
- Pushbutton and room temperature controller harmoniously matched to the electrical room installation
- Can be combined with different design frames in different colors, shapes, and materials
- Based on the worldwide KNX standard









Published by Siemens AG

Smart Infrastructure Low Voltage Products Von-der-Tann-Strasse 30 90439 Nuremberg Germany

Article No. SILP-B10050-00-7600 TH 477-190747 WS 12190.5 © Siemens 2019

Subject to changes and errors. The information given in this document only contains general descriptions and/or performance features which may not always specifically reflect those described, or which may undergo modification in the course of further development of the products. The requested performance features are binding only when they are expressly agreed upon in the concluded contract.

For the U.S. published by

Siemens Industry Inc.

100 Technology Drive Alpharetta, GA 30005

United States

All product designations may be trademarks or other rights of Siemens AG, its affiliated companies or other companies whose use by third parties for their own purposes could violate the rights of the respective owner.